

A Tourist Guide To Paris, France

Un Guide Touristique de Paris, France

Visiting Paris

01

Logistics

Travel

Language

Money

City Layout

02

The Big Sites

Major Tourist Sites

03

The Other Paris

Districts (Arrondissements)
Avoiding the Crowds
Fun To Do







Majority of all employees in hospitality spoke English to some degree

Transportation had English options – many but not all restaurant menus had English based on where in the city

Courtesy

Always greet with Bonjour or Bonsoir – Use Merci'

20 Arrondissments

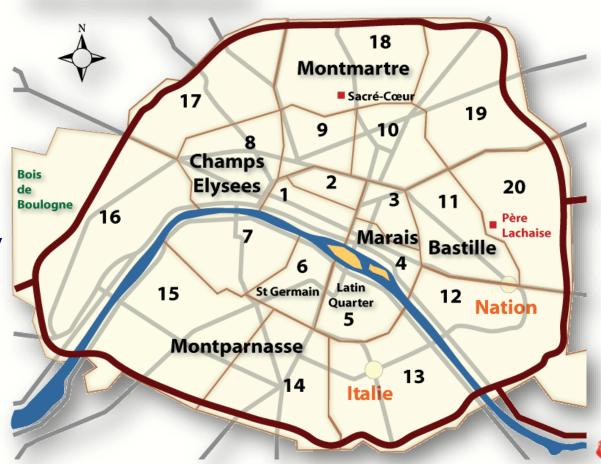
Refers to districts in the city

– referred to as "the 5th"

Also postal codes all show district eg. 75005



Paris Arrondissments



Top Sites

Louvre – 1st

Notre Dame - 4th

Eiffel Tower – 7th

Musee d'Orsay - 7th

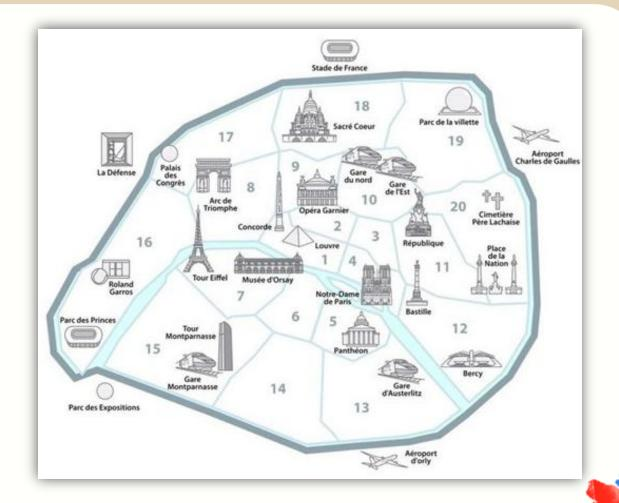
Les Invalides – 7th

Arc de Triumphe - 8th


Opera Garnier – 9th

Sacre Couer – 18th





Sightseeing









Art Museums

The Louvre (1400 – 1850)







Pompideau Center 1905 - 1960





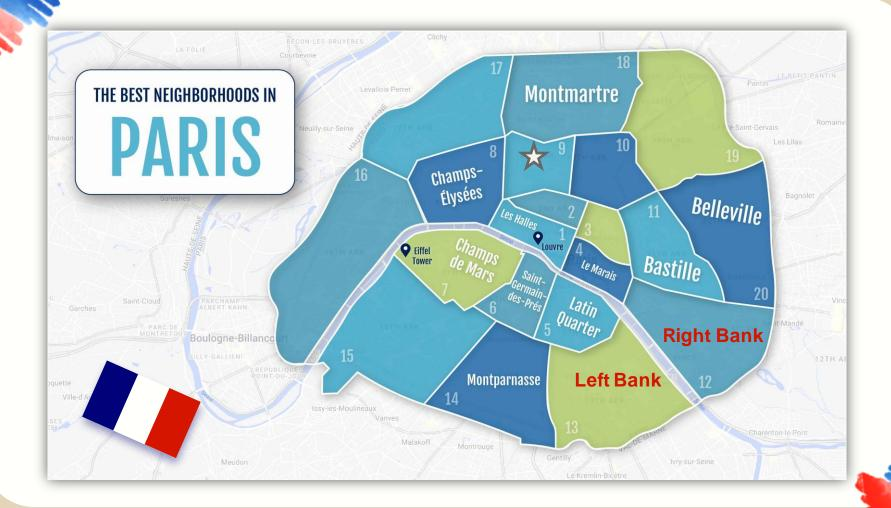


Tabac – Corner Store (With Liquor)
Café – Drinks – Light Snacks
Bistrot – Small Casual Restaurant
Brasserie – Full Menu – French Food
Restaurant – Culinary Significance


Eating Choices
































































Parting Advice



Look for hotels / BNB's / apartments in quieter neighborhoods

Don't be intimidated by the language or travel

Book major attractions in advance of trip

Pace yourself – one or two "big" events each day – allow time to wander and relax