Emergency Preparedness Basics

September 7, 2023

- What is EMA?
- O Preparedness in Kennebunk
- O Actions You Can Take
- KFR Run Cards with Dispatch
- O Questions and Discussion
- O Wrap-Up

Outline

What is EMA?

- Emergency management is the coordinating body for response and recovery when more than one department is responding to a community emergency
- Works with police, fire, EMS, volunteers, businesses, and residents
- Coordinates with the local, county/regional, state or federal agencies when additional resources are required
- Facilitates cooperation in the work of disaster mitigation, preparedness, response, and recovery



- Each of the 29 towns in York County has an Emergency Management Director, as required by state law
- Serves as a liaison to the York County EMA
- Prepares and maintains the town's Emergency Operations Plan
- O Analyzes all threats and hazards posed to residents and infrastructure
- Oversees sheltering and evacuation

Where Can I Learn More About Emergency Preparedness in Kennebunk?

- Kennebunk EMA Director Fire Chief Justin Cooper
- Kennebunk Fire & Rescue
 - O Website: kennebunkmaine.us/kfr
 - O Facebook: Kennebunk Fire-Rescue
 - O Phone: (207) 985-2102, ext. 1354 (Non-Emergency)
- Don't forget about local, print, and social media they can be great resources during emergencies!



How Can I Receive Emergency Notices if the Cellular Network is Down?

O Consider <u>all</u> alternatives

• Radio/TV:

- O AM/FM Radio
- O Purchase a NOAA Weather Radio
- O Monitor local TV
- Wi-Fi-Enabled Devices
 - O Sign up for text and/or email alerts from your local jurisdiction (RAVE from York County)
 - Download relevant hazard alert and warning apps on your phone
 - Monitor social media
- Note: If conditions are bad enough, local departments are prepared to distribute information at key community gathering points (fire stations, police stations, etc.)
- O Potential for municipal HAM radio

Does Kennebunk (or York County) have the equivalent of a ready/set/go evacuation program?

- No, however part of preparedness is considering what you would do if you or your family needs to evacuate quickly
- We recommend that you
 - Know where you will go (i.e., shelter, house of a family member) and consider if you will need places that are pet-friendly
 - O Know your evacuation route
 - Bring your emergency kit (don't forget about pets and medications)
 - Follow local evacuation orders
 - Monitor any updates to know when it is safe to return home

What Actions Can I Take?

- Step 1: Knowledge is power know the hazards and your risk (ex: if you live in a flood prone area)
- O Step 2: Have an Emergency Kit
- O Step 3: Make a Plan
- O Step 4: Stay Informed
- Step 5: Look Out for Your Community

Step 1 – Knowledge is Power

<u>Hazards in Our Area</u>

- O Tornadoes
- O Wildfire
- O Earthquakes
- O Hurricanes
- Strong Winds
- Flooding
- O Droughts
- O Biological
- O Security
- Power Outages

- <u>O</u> Severe Thunderstorms
- O Blizzards, Snow, Ice
- Radiological


PREPARE

Step 2 – Have an Emergency Kit

- Disasters are unpredictable! Make a kit with some of the items shown here
- Make it a family and community effort!
 - O Include everyone in the household
 - Consider age-appropriate tasks for younger children, such as including their favorite toy
 - Share your insights and questions with others around you –they may have tips and tricks that you may not have thought of



- Prescription medications and glasses
- Infant formula and diapers
- Pet food, water and supplies for your pet
- Important family documents such as copies of insurance policies, identification and bank account records in a portable waterproof container
- Cash and change
- Emergency reference material such as a first aid book or information from www.ready.gov
- Sleeping bag or warm blanket for each person. Consider additional bedding if you live in a cold-weather climate.
- Complete change of clothing including a long sleeved shirt, long pants and sturdy shoes. Consider additional clothing if you live in a cold-weather climate.
- Fire Extinguisher
- Matches in a waterproof container
- Feminine supplies, personal hygiene items and hand sanitizer
- Mess kits, Paper cups, plates and disposable utensils, paper towels
- Paper and pencil
- Books, games, puzzles or other activities for children





Step 3 – Make a Plan

Essential Elements

O Communication Plan

- Emergency contacts and information
- What medium will you use to communicate?
- O Evacuation Plan
 - Primary and secondary routes
 - O Emergency kit contents key supplies & documents
 - Family meeting place both for when emergencies happen at home and outside of the home

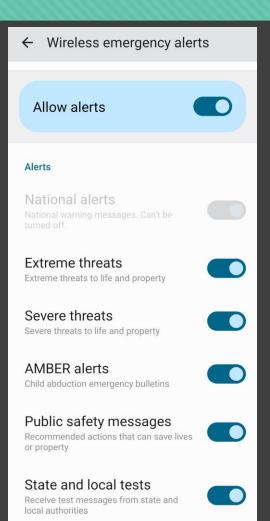
Step 4 – Stay Informed

Confirm your device can receive emergency alerts

- On iPhone: Go to Settings \rightarrow Notifications
- Scroll to the bottom and you'll see a section titled "Government Alerts"

10:37		ul 🗢 🛑
Settings	Notifications	
GOVERNMENT	ALERTS	
AMBER Alert	S	
Emergency A	Alerts	On >
Public Safety	/ Alerts	
Test Alerts		

On Android: Settings →
Notifications → Advanced
Settings



Step 4 – Stay Informed

Other Key Actions Mentioned Earlier

- Sign up for text and/or email alerts from your local jurisdiction (RAVE from York County)
- O AM/FM Radio
- Purchase a NOAA Weather Radio
- Download relevant hazard alert and warning apps on your phone
- Monitor local TV and social media
- Note: If conditions are bad enough, local departments are prepared to distribute information at key community gathering points (fire stations, police stations, etc.)


Step 5 – Look Out for Your Community

- Contribute to the well-being of your community by:
 - Checking in on neighbors
 - Participating in local community drills
 - O Sharing skills and knowledge
 - Sharing resources
 - O Volunteering
 - O Supporting local businesses
 - O Reporting hazards to local authorities



Countywide Resources & Info

- Website: yorkcountymaine.gov/ema
- Facebook: York County Emergency Management Agency
- O Instagram: @YorkCountyEMA
- X (fka: Twitter): @YorkCountyEMA
- RAVE Emergency Alerts:
 - O <u>https://www.smart911.com/smart911/ref/reg.action?pa=YorkCountyMaineEMA</u>
 - Or Text "YORKCOUNTYALERTS" to 226787



FEMA Resources

FEMA Preparedness Materials

- FEMA Preparedness Website: <u>https://www.ready.gov/plan</u>
- FEMA 12 Step Preparation Checklist: <u>https://www.ready.gov/sites/default/files/2021-</u> <u>06/ready_12-ways-to-prepare_postcard.pdf</u>


• Emergency Supply List:

https://www.ready.gov/sites/default/files/2021-02/ready_checklist.pdf

Emergency Alerts

- O <u>https://www.ready.gov/alerts</u>
- O <u>https://www.ready.gov/sites/default/files/2</u> 020-03/ready_know-your-alerts-andwarnings.pdf

Interagency Operability and Automatic Aid



Run Cards with Dispatch

DEPARTMENT					Out of Hyd District		Mutual Aid		Structure Fire					District - West Kennebunk					
Call Reason	IMC	Engine 4	Engine 3	Ladder 1	Squad 5	Ambulance Brush	Car 3	VIV	District Engline Tank 22)istrict Brush	Other				DEPARTMENT		District - West Kennebulik		FILLEDULIK
Air craft Emergency	F51	x	x x		x	x			x	ł	Biddeord Squad 28 (class B foam)		Pumper	EMS	Aerial	Heavy Rescue	Tanker	Other	Coverage
Alarm - Carb Mono (Illness)	F52I	x				x			x										
Alarm - Carb Mono (No Illness) Alarm - Commercial Fire	F52N F52C	x			x		_		x	_			KBK E4	KBK EMS	KBK L1	KBK SQ5	KBK T22		
Alarm - Residential Fire	F520		x x			x			x x	-			KBK E2				Wells		
Angle Rescue	F62	× ·	· ^	^	x	×			× ×	-	Biddeford/Saco/KBK Tech Rescue Team	Still	NDN EZ				vvens		
Appliance Fire	F69A	x	< x	x		×	_		x	-		Jun	KBK E3				Alfred		
Back country Rescue	F78				x	x x		×	x			Alarm					Aireu		
Boat Fire	F64	x			х	x			x		Saco Marine 5, Coast Guard, Marine Patrol	Alarm	Arundel						
Bomb Threat	F76	x				x			x		15 minutes before/after								
Brush/Grass Fire	F82B	x				x	x	×	хх	x			Wells						
Chimney Fire	F69C	x	(X	x	x		+		x x	_			O Miller		+		IZ		
Citizen Assist / Service Call Confined Space Rescue	F53 F54		_			x	x			x	Biddeford/Saco/KBK Tech Rescue Team		Goodwins Mills	Wells EMS			Kennebunk	oort	
Disabled Boat	F04 F72D	x	_		x	×	×		x		Coast Guard, Marine Patrol, Saco Marine 5								Diddefeed Engine
Electrical Hazard	F55	x	< x	-		_	x		x	-	Coast Guard, Marine Parol, Saco Marine S	All							Biddeford Engine
Elevator Emergency	F56	x	<u> </u>	_	x	×			x	-		~							
Specialized Rescue	F58	x			x	x			x		Biddeford/Saco/KBK Tech Rescue Team	Hands							
-uel Spill	F59	x			x		-		x			Tanas							
Gas Leak (Natual/LP Gas)	F60	x	(X	x	х	x			x										
Hazmat Incident	F61	x			×	×			×	,	YCEMA Hazmat Team								
ce Rescue	F72				х	x				x	Biddeford/Saco/KBK Tech Rescue Team		D: 11 (11	LICE NO.			A 1.1		0 () 5110
llegal Burn	F82I		_			x	x			x			Biddeford from cover	KEMS			Arundel	Air Supply	Sanford EMS
ine/Tree Down	F55L					x	x			x			Kannah unlunaut				Casa		Conford Engine
Mass Cassualty Incident Medical	EMS		_	-					un Cards		Aut	2nd	Kennebunkport				Saco	SMARTIRUCK	Sanford Engine
Medical - Echo Level	EMSH	×	_						x		2nd EMS unit, if KBK 2nd unavail then mutual aid	Znu					North Berwi	ck	
Medical w/Assist	EMBA	^	+			-	×		x	- 1		Alarm							
Medical w/Engine	EMSE	x	+			x	-		x	_		Alarm					Waterboro		
Mutual Aid - EMS	F65E						<u> </u>	-			Agency Request						Waterboro		
Mutual Aid - Fire	F65										Agency Request								
Odor Invest. (Illness)	F66I	x				x			x				0 ()(0.6.16			0 // 0		
Odor Invest. (No Illness)	F68	х							x				Sanford from cover	Saford from	i cover		South Berw	ICK	Old Orchard Eng
Dutside Fire	F67S	x				x	x		x	x			See.				Labanan		Saca EMS
Dutside Fire [Large]	F67L		C X				_		x x			3rd	Saco				Lebanon	1	Saco EMS
Dutside Tank Fire Smoke in the Building	F80 F69S		C X				_		x x x	_		Ju	Biddeford				Berwick		
Bmoke Investigation (Outside)	F68	x	(X	X	x	×	×		x	-		Alarm	Didueloru				Derwick		
Bructure Fire	F69	^					^		un Cards	Built O	Dut	Alami					Buxton		
Buspicious Package	F74	x				×			x								Danton		
Train/Rail Crash	F70		-	-															
Train/Rail Fire	F75													0 (0 0		V I ENO
Vehicle Crash - ATV Sled	F770					×	x	×		x			Old Orchard from cover	Saco from o	cover		Ross Corne	r	York EMS
Vehicle Crash - Fire/EMS	F77F	х			х	x			x					1			Chambrint		
Vehicle Crash - High Mechanism	F77E	x			x	×			x		2nd Extrication, 2nd EMS from mutual aid	4th					Shapleigh		Ogunquit Engine
Vehicle Fire	F71		< X						x	_		40					Hollis		
Vehicle Fire [Large]	F71L	x	(X		x				x	_		Alarm					noms		
Water Emergency [Coastal] Water Emergency [Inland]	F72C F72I		_	_	~					~		Alarm					Acton		
Water Emergency [Inland] Water Emergency [Ocean]	F720		_	-		X	· .			*							Acton		
Water Problem	F53W		1	x			1			x									
Woods/Wildland Fire	F82W		_	-				F	un Cards		Dut			1	· · · · · · · · · · · · · · · · · · ·			·	
1. Coartenation 10	ULIV								un caus	Com O									

Run Cards with Dispatch

Woo	ods/Wildla	nd Fire	DEPAR	TMENT	District - Blueberry Plains			
	Pumper	EMS	Forestry	UTV	Tanker	Other	Coverage	
	KBK E2	KBK EMS	KBK Brush 2	KBK UTV	KBK Tank 22	Car 3		
Still	KBK E4		KBK Brush 1					
Alarm								
	KBK E3	KEMS	KBK Brush 3			KBK Forestry Tra	iler	
				Arundel UTV		References by the	Kport Engine	
All							i i port Erigino	
Hands								
	Sanford	WEMS	Sanford Brush	Sanford UTV	Arundel	Maine Forest Servi	Goodwins Mills	
2nd	Kport		Alfred Brush		Alfred	SMART TRUCK	Biddeforrd EMS	
Alarm			Wells Brush	Wells UTV	Wells			
	Coodwine Mille	Diddoford EM	Goodwins Mills		North Berwick		York EMS	
	North Berwick		Biddeford Brush		Waterboro		Ogunquit	
3rd	NOTULE DELWICK		Diddelord Drusi	Diddelord OTV	Lebanon		Ogunquit	
Alarm					Lebunon			
	Ogunquit	York EMS	Saco Brush	Saco UTV	Saco		Scarborough EMS	
4th	South Berwick				Kennebunkport	t	Old Orchard Engine	
Alarm					Shapleigh			
Alarin								

	Mass Ca	sualty Incid	ent	DEPAR	TMENT		
		Central	West Kennebunk	Washington Hose	oseBlueberry Plains		
	Engine	Kennebunk	Kennebunk	Kennebunk	Kennebunk		
	Heavy Resc	Kennebunk	Kennebunk	Kennebunk	Kennebunk		
	Ambulance 1	Kennebunk	Kennebunk	Kennebunk	Kennebunk		
	Ambulance 2	Arundel	Arundel	KEMS	Sanfford		
	Ambulance 3	WEMS	WEMS	WEMS	Arundel		
Level 1	Ambulance 4	Biddeford	Goodwins Mills	Arundel	Alfred		
	Ambulance 5	KEMS	Biddeford	Ogunquit	Wells		
	Cover Eng	Kebnnebunkport	Wells	Kennebunkport	Wells		
	Cover Amb	Ogunquit	Alfred	Biddeford	Biddeford		
	Cover Heavy	Biddefored	Sanford	Biddeford	Sanford		
	Engine	Kennebunkport	Wells	Kennebunkport	Wells		
	Heavy Resc	Biddeford	Sanford	Biddeford	Sanford		
	Special				County MCI Trailer		
	Ambulance 6	Ogunquit	Alfred	Biddeford	Biddeford		
	Ambulance 7	Goodwins Mills	Saco	Goodwins Mills	North Berwick		
Level 2	Ambulance 8	Saco	KEMS	North Berwick	Waterboro		
	Ambulance 9	Old Orchard	Ogunquit	Saco	Goodwins Mills		
	Ambulance 10	Alfred	Old Orchard	York EMS	KEMS		
	Cover Eng	Wells	Kennebunkport	Wells	Wells		
	Cover Amb	York EMS	North Berwick	Alfred	Saco		
	Cover Heavy	Sanford	Biddeford	Sanford	Biddeford		
	Engine	Wells	Kennebunkport	Wells	Wells		
	Heavy Resc	Sanford	Biddeford	Sanford	Biddeford		
	Ambulance 11		North Berwick	Alfred	Saco		
	Ambulance 12		Sanford	Old Orchard	Ogunquit		
Level 3	Ambulance 13		Waterboro	Sanford	Old Orchard		
Level J	Ambulance 14		York EMS	Waterboro	York EMS		
	Ambulance 15		North East	North East	North East		
	Cover Eng	York Village	York Village	York Village	York Village		
	Cover Amb	American	North East	North East	North East		
	Cover Heavy	Scarborough	Scarborough	Scarborough	Scarborough		
	Engine	York Village	York Village	York Village	York Village		
Level 4	Heavy Resc	Scarborough	Scarborough	Scarborough	Scarborough		
	Ambulance 16		North East	North East	North East		
	Ambulance 17		American	American	American		
	Ambulance 18		American	American	American		
	Ambulance 19		South Portland	South Portland	South Portland		
	Ambulance 20	Westrbrook	Westrbrook	Westrbrook	Westrbrook		
	Cover Eng	Goodwins Mills	Goodwins Mills	Goodwins Mills	Goodwins Mills		
	Cover Amb	North Berwick	North Berwick	North Berwick	North Berwick		
	Cover Heavy	Portland	Portland	Portland	Portland		

Questions?



Thank You!