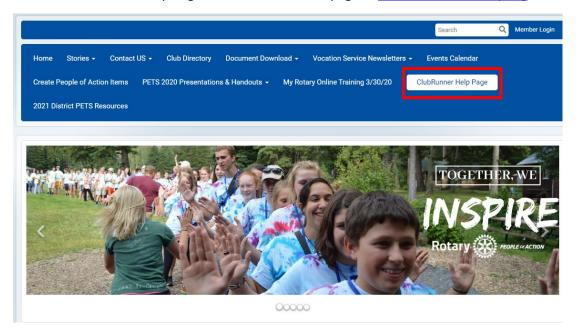
District Club Runner Training

January 21st


Club Runner Website Navigation

- 1. Open <u>www.site.clubrunner.ca</u> website
 - Or –


Click on "ClubRunner Help Page" Button on the main page of www.montanarotary.org



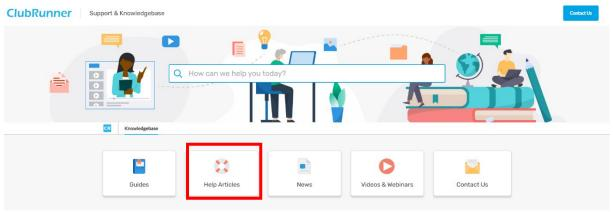
2. On the home page click on the support tab



3. On the menu, click "Support Center"



4. To look up articles that can help you learn more about ClubRunner, click the button "Articles"



5. Within the Articles page, there are 7 categories:

- a. Club Help
- b. District help
- c. Rotary International Integration
- d. Website Guides
- e. MyEventRunner
- f. Video & Webinars
- ClubRunner FAQ



Club Help (259)

- How do I remove dropped & bounced emails from the blocked e... ClubRunner District guide
- How do I pay for an event with credit card or check?
- How do I create a new designation?
- How do I assign makeups in a meeting?
- How do I edit or change an other user's membership type?

View all articles in Club Help >

District Help (93)

- How do I carry district executives over to next year?
- How do I create or edit an email template? (District)
- How do I pay for an event with a check/credit card? (District)
- Grants module guide PDF (Club)

View all articles in District Help >



Rotary International Integration (30)

- Rotary International integration introduction and overview
- What is the difference between "Read Only" and "Read and Upd... How do I add a Download File?
- Opting In & Out of RI Integration & RI Integration settings
- How do I use the Executive Compare and Synchronize page on ...
- How to fix members missing in ClubRunner and Rotary Internat... Where can I manage comments left on our website?

View all articles in Rotary International Integration >

Website Guides (117)

- What are built-in pages?
- How do I disable the sponsorship guide link?

View all articles in Website Guides >



MyEventRunner (31)

- Comments Report
- How do I add packages?
- How do I register someone on their behalf?
- Can I go back into someone's registration and make changes?
- Form Designer: Questionnaire

View all articles in MyEventRunner >

Video & Webinars (67)

- Attend a ClubRunner webinar!
- VIDEO: Website Content with Shawn P.
- VIDEO: Bulletin Live Designer webinar with Mickey D.
- VIDEO: How do I login?
- VIDEO: How do I add the "Contact Us" widget to our website?

View all articles in Video & Webinars >

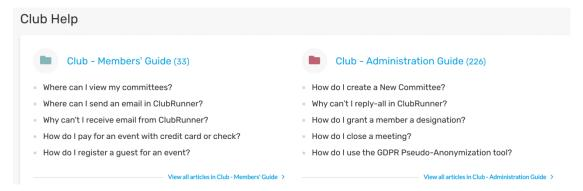


ClubRunner FAQ (41)

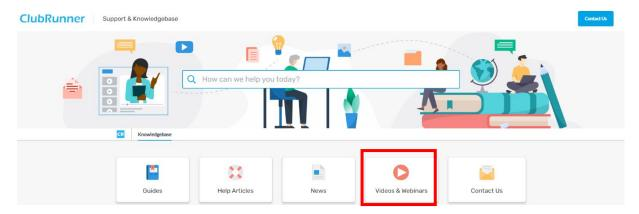
- How do I resize images in a story?
- Will ClubRunner sponsor my club or district?
- New to ClubRunner!
- Step 1: Setting up your member data
- What are ClubRunner banner advertisements?

View all articles in ClubRunner FAQ >


6. Within each category, you will have the articles be divided into sub-categories



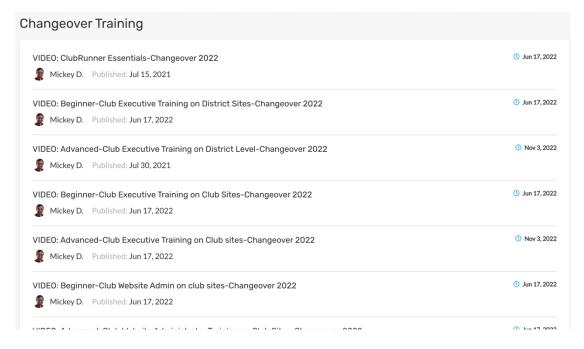
7. To watch videos or live webinars to learn about specific topics, click the button "Videos & Webinars"



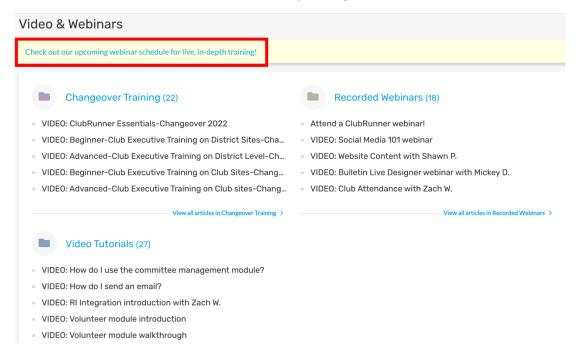
- 8. As with the articles page, the videos and webinars are categorized
 - a. Changeover Training (great for members stepping into a new position)
 - b. Recorded Webinars (Recordings of past webinars on various topics)
 - c. Video Tutorials (Specific tutorials if seeing the process is easier for you)



9. Within each category you will have a selection of videos/webinars to view



10. You can also look at CR's schedule for upcoming live webinars:



11. Once on the webinar schedule page, you can look at all the upcoming webinars and register for any that you are interested in.

