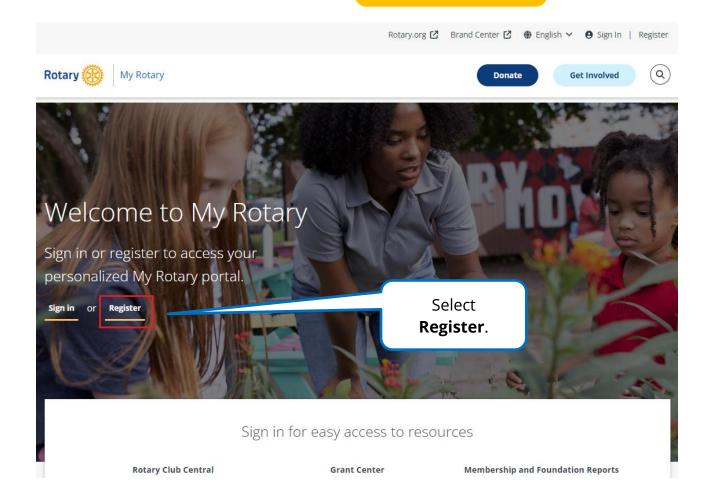
HOW TO CREATE A MY ROTARY ACCOUNT



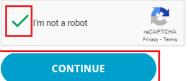
CREATE AN ACCOUNT

Go to my.rotary.org.





Create an Account Already have a My Rotary Account? SIGN IN >	Complete the fields under Create an Account.
First name*	
Last name*	
Email*	
Are you 18 years or older?*	
YesNo	
By creating an account, you agree to the Terms of Use and acknowledge our Privacy Policy.	



Check the box next to **I'm not** a **robot**, and then select **CONTINUE**. You'll receive an email with a link that you can use to activate your account.



ACTIVATE YOUR ACCOUNT

Activate Account

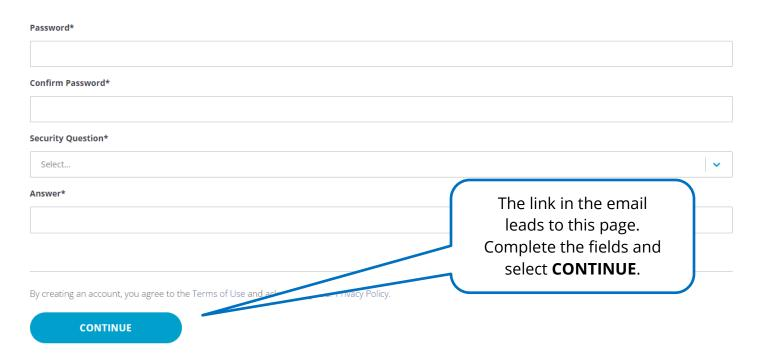
To activate your account, please add a password and security question.

Your password:

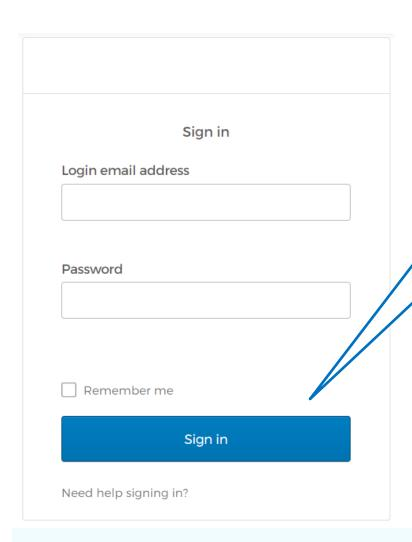
- Must be at least 8 characters
- Must contain 1 lowercase letter
- Must contain 1 uppercase letter
- Must contain 1 number
- May not include any part of your email address

The answer to your security question:

- Must be at least 4 characters
- May not include your full password
- May not include any part of the security question
- May not include your full email address







To sign in, enter your email address and the password you just created. Then select **Sign In**.

Next, you'll customize your account based on your membership.

Welcome to My Rotary! Answer the following questions to finish setting up your account

Your Member Status

Tell us your member status. What is your member status?* Or I'm a current or former member of a Rotary Club Or I have never been a member of any Rotary Club or Rotaract Note: If you belong to both a Rotary Club any Rotaract Club, you can choose either option.

