

USING DATA TO FIND OPPORTUNITIES FOR GROWTH

RMDTI

District Governors-Elect & District Governors- Nominee

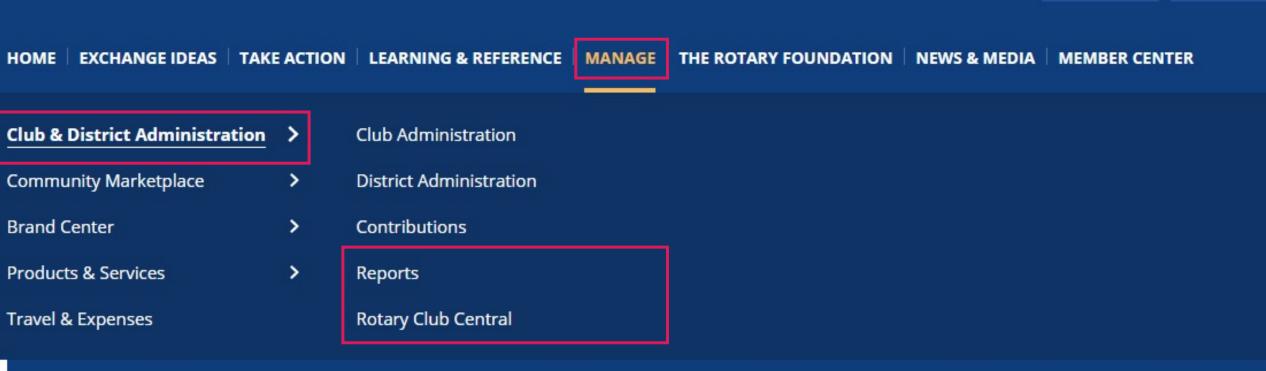
July 31, 2021

Rotar

FINDING & RUNNING REPORTS

Hint: For the best experience, RI suggests using a desktop or laptop computer and the Google Chrome browser. If you do not already have Chrome, you may download it for free.





Two different sections of My Rotary house reports. There are a few in the Reports area that are not in Rotary Club Central.

District Reports

Membership

* Clubs and Members in Your District

List of clubs in your district and their active and honorary members.

View list

* Current and Incoming Officers

Current and incoming officers for clubs in your district (with information reported and not reported).

View reports

* District Data

Club Growth, District Growth, Member Viability and Growth, Club Viability and Growth, Clubs in My District, Listing of Sponsored and Satellite Rotary Clubs, Membership Termination Profile, Members in a Club, Current Invoices Summary Report, Club Meeting Day, Club Meeting Time, District Membership Progress to Goal.

View reports

... a juneile warmennies (r se)

Rotary.org

Rotary Grants Travel Insurance (PDF)
Satellite Club (PDF)

Help

How to create a My Rotary account

How to pay your club invoice

How to add a member

How to manage club members

How to manage club officers

How to update club details

How to manage membership leads (for clubs)

How to manage membership leads (for districts)

How to create club groups and assign assistant governors

Understanding Membership Reports: Getting Started

Contributions & Recognition

Club Giving

Paul Harris Fellowship and Benefactor Report, Club Recognition Summary, Club Foundation Banner Report, Major Donor, Arch Klumph Society and Bequest Society Report, Club Fundraising Analysis, Paul Harris Society Report, Current Club Officer Giving Report, Incoming Officer Giving Report

View reports

District Giving

Monthly Contribution Report, Available DDF by District, SHARE Contribution Detail, Tracked Gifts Report, PolioPlus Report, Endowed Fund Update, Foundation Banner Recognition Status Report, District Fundraising Analysis

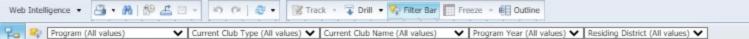
View reports

Alumni



View current and past program participants by district.

View report





PROGRAM PARTICIPANTS AND ALUMNI BY RESIDING DISTRICT

AS OF 22-July-2021

	First Name	Last Name	Gender	Current Club	Current Club Type	Occupation	Current Residing District	Program Name	Program Year	Start Date	End Date	Address 1	Address 2	Cay	State Province	Zip Code
5279			Male				5890	Rotaract	2011	09- Dec-2011	04- May-2012					
9972			Not Given				5890	Interact	2007	01- Aug-2007	30-Jun-2008					
280			Female			Student	5890	Rotary Youth Exchange	2009							
411			Female				5890	Rotary Youth Exchange	2009							
5417			Female				5890	Rotary Youth Exchange	2009							
8235			Male				5890	Group Study Exchange	1997	05-Oct-1996	14- Nov-1996					
160			Not Given				5890	Interact	2001	01-Jul-2001	30-Jun-2002					
755			Male	E-Club of Greater Houston Area	Rotaract		5890	Rotaract	2016	01-Jul-2016						
401			Not Given				5890	Interact	2010	01-Jul-2010	30-Jun-2011					
087			Male				5890	Group Study Exchange	2007	13- May-2007	14-Jun-2007					
3236			Male				5890	Group Study Exchange	1997	05-Oct-1996	14- Nov-1996					
3941			Male				5890	Ambassadorial Scholarships	1989	01-Jul-1988	30-Jun-1989					
2609			Male				5890	Ambassadorial Scholarships	1969	01-Jul-1968	30-Jun-1969					
075			Male	E-Club of Houston	Rotary		5890	Rotaract	2016	01- Aug-2016	21-Jul-2018					
644			Male	Memorial-Spring	Rotary		5890	Group Study	2010	30-Jan-2010	02- Mar-2010	wayonoge	(8)	Housion	10	77000

REPORT: PROGRAM PARTICIPANTS + ALUMNI BY DISTRICT

PURPOSE:

View current and past program participants by district

- Rotaract
- Interact
- Rotary Youth Exchange
- Group Study Exchange
- Ambassadorial Scholarships

ACCESS:

My Rotary > Manage > Club & District Administration > Reports

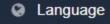
CONTACT:

Alumni@rotary.org



- Goal Center
- Global View
- Service Activities
- Resources
- Reports
- Contact Us
- My Rotary

SETTINGS





REPORT

5 Year History of Membership Start Figures

Club Growth

Club Meeting Day

Club Viability and Growth

Club Meeting Time

Club Membership Profile

Clubs in My District

District Growth

District Membership Profile

District Membership Progress to Goal

Goals and Achievements by District

Listing of Sponsored and Satellite clubs

Member Sponsorship Recognition Summary

Member Viability and Growth

As district leaders, run the

Club Membership Profile

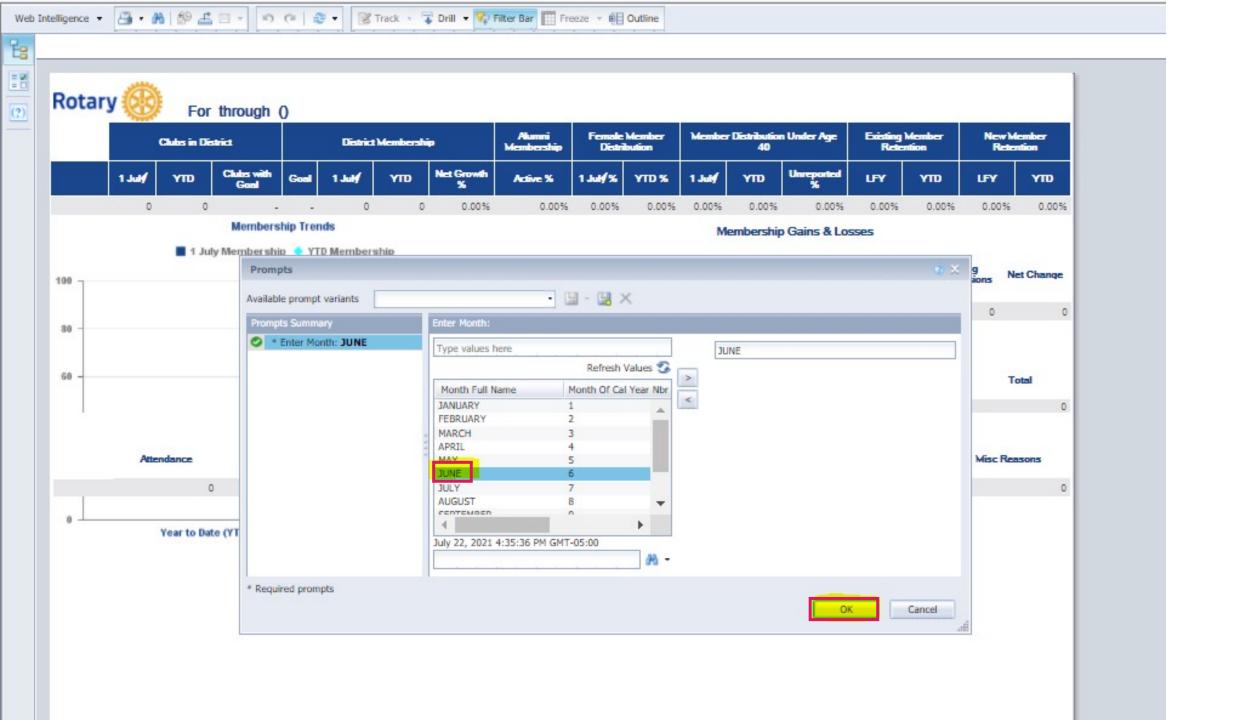
under District Reports for a

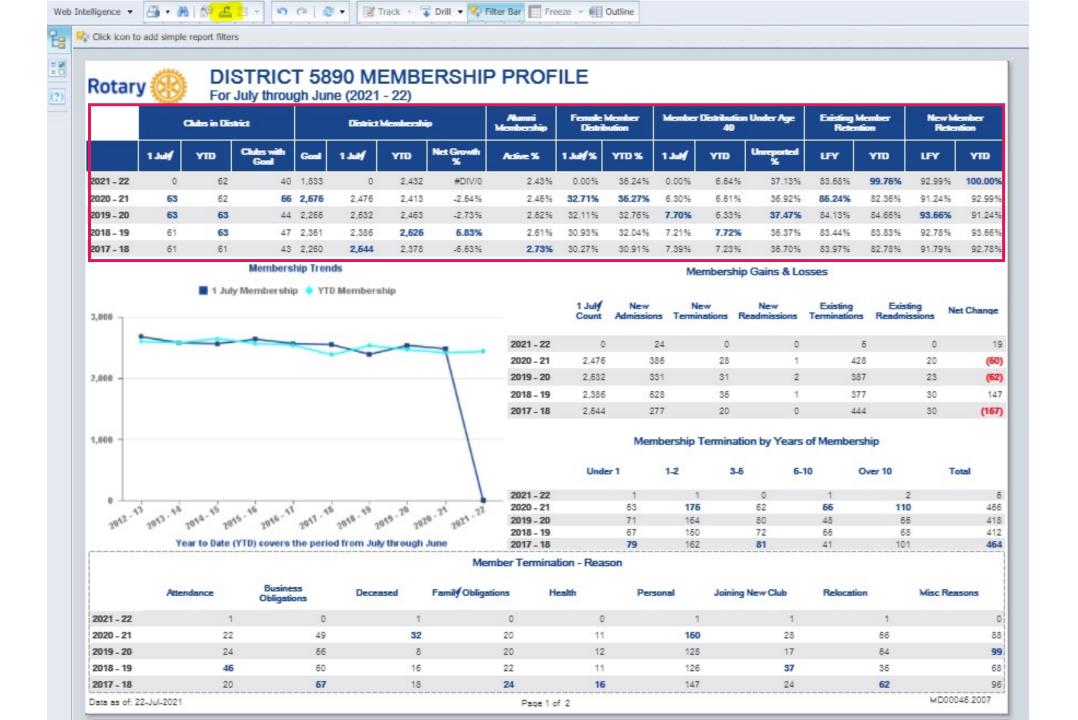
profile for each club in your

district. Run the District

Membership Profile for

overall snapshot.





REPORT: CLUB + DISTRICT MEMBERSHIP PROFILES

PURPOSE:

Provides snapshot information from four other reports

- 1 July counts, current membership numbers
- Gender, age, alumni distribution
- Gains + losses
- Membership termination

ACCESS:

My Rotary > Manage > Club & District Administration > Rotary Club Central > District Reports

CONTACT:

Emily.Tucker@rotary.org OR Membership.Reports@rotary.org



Member Sponsorship Recognition Summary

Member Viability and Growth

Dashboard Goal Center **■** Global View Service Activities Resources Reports Contact Us My Rotary SETTINGS Language

District Reports REPORT 5 Year History of Membership Start Figures Club Growth Club Meeting Day Club Viability and Growth Club Meeting Time Club Membership Profile Clubs in My District District Growth District Membership Profile District Membership Progress to Goal Goals and Achievements by District Listing of Sponsored and Satellite clubs

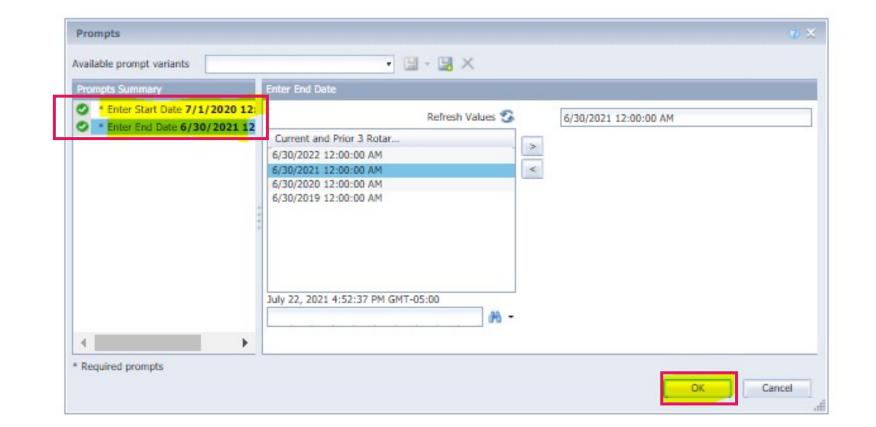






From To

				Exi	sting Memb	ers					
	Club ID	Club Name		Terminated	Readmitted	Retention Percentage	Admitted	Terminated	Readmitted	Retention Percentage	
Ī			0	0	0	0.00%	0	0	0	0.00%	0
ſ	Totals			0				()			







MEMBER VIABILITY AND GROWTH

From 01-Jul-2020 To 30-Jun-2021

District ID: 5890			Exis	sting Memb	ers					
Club ID	Club Name	# of Members @ : 1 July 2020	Terminated	Readmitted	Retention Percentage	Admitted	Terminated	Readmitted	Retention Percentage	# of Members @ : 30 June 2021
1970	Alvin	41	(7)	0	82.93%	3	(1)	0	66.67%	36
84118	Alvin Sunrise	32	(5)	0	84.38%	3	0	0	100.00%	30
1971	Angleton	33	(5)	0	84.85%	9	0	0	100.00%	37
2008	Austin County	16	(11)	0	31.25%	10	(2)	0	80.00%	13
1972	Bay City	33	(10)	0	69.70%	1	0	0	100.00%	24
1973	Baytown	108	(16)	0	84.91%	13	(1)	0	92.31%	102
29161	Bear Creek- Copperfield	17	(6)	0	64.71%	3	(1)	0	66.67%	13
1974	Bellaire- Southwest Houston	45	(4)	1	93.33%	4	0	0	100.00%	46
1975	Brazosport	84	(8)	2	92.88%	6	0	0	100.00%	84
85740	Brazos River, Fulshear	29	(1)	0	96.55%	0	0	0	0.00%	28
1976	Brenham	39	(6)	0	84.62%	1	0	0	100.00%	34
30713	Champions Sunrise (Houston)	12	0	0	100.00%	0	0	0	0.00%	12
58710	Cinco Ranch	14	(2)	0	85.71%	4	0	0	100.00%	16
1977	Columbus	19	(3)	0	84.21%	0	0	0	0.00%	16

REPORT: MEMBER VIABILITY + GROWTH

PURPOSE:

Calculates club and district retention rates for new and longer-term members

- Can run for one year or multiple years

ACCESS:

My Rotary > Manage > Club & District Administration > Rotary Club Central > District Reports

CONTACT:

Emily.Tucker@rotary.org OR Membership.Reports@rotary.org

RESOURCES

Rotary.org/Membership

Understanding Membership Reports – Getting Started

Resources shared at RMDTI

- Using Data to Find Opportunities for Growth
- 641 Connect to Membership Leads
- What's New in Membership Leads
- Membership Leads Progress Analysis Z-25B, 5770, 5790
- Worksheet Understanding Membership Reports

QUESTIONS